Getting started

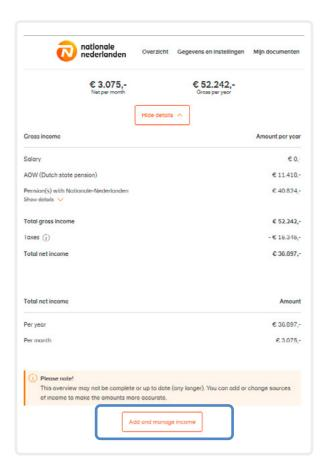
Apart from providing an insight into your pension, mijn.nn Financial Future also lets your get started yourself

You can manage your financial profile yourself by supplementing or changing expected sources of income and by indicating expected expenditures. The links to **mijnpensioenoverzicht.nl** and **Nibud** make this easy and convenient to do. You can also play around with your choices and see what your options are for accruing additional pension, for example. And whether you may be able to retire early.



Adjusting or supplementing your expected expenses

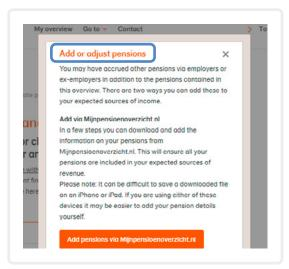
We will already have calculated your expected pension when you log in for the first time based on your current pension scheme and your Dutch state pension (AOW). But you have probably already accrued pension at other employers. Or perhaps you have taken steps yourself to accrue additional pension. These are easily added.



Adding another pensions

Via My expected income and then Add and manage income, you can add other pensions (including other Nationale-Nederlanden pensions not yet listed in mijn.nn Financial Future). You can do this easily via a link to mijnpensioenoverzicht.nl (via your desktop computer) or manually. These pensions will be immediately displayed in My overview.

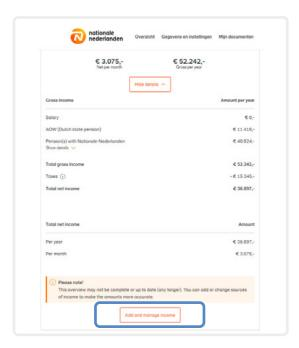
N.B.: the amounts via mijnpensioenoverzicht.nl are static. If you want to check your full pension entitlements again after a year, for example, we recommend that you again add your other pensions via mijnpensioenoverzicht.nl. Any pensions already added will then be automatically copied. This allows us to avoid a situation where pensions are listed twice in mijn.nn Financial Future.

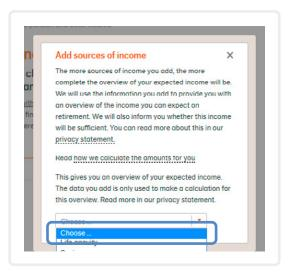


1

Adding other expected sources of income

You can easily add other sources of income via **Adding and managing sources of income**. These pensions will be immediately displayed in **My overview**.

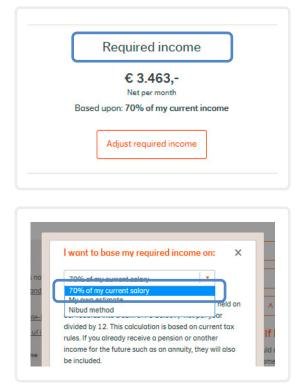


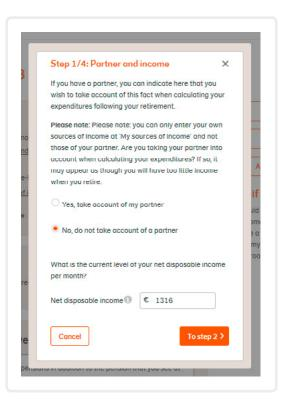


2

Adjusting or supplementing necessary sources of income

We normally calculate your necessary sources of income using **70% of your current income**. This can yield an excellent estimate. But there are also other ways to enter or supplement your necessary sources of income. **Nibud** has a convenient tool, or you can enter a **fixed amount** yourself. This amount will also be immediately displayed in **My overview**.

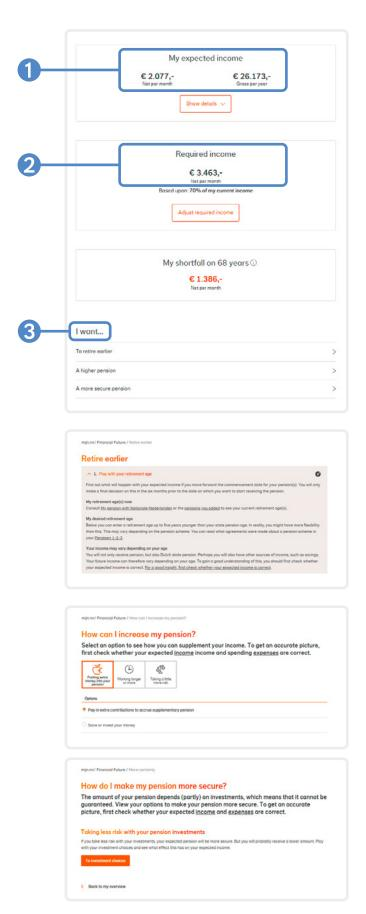




3

Making choices based on your financial profile

With the insight into your financial profile (1) expected income and 2 required income), you can orientate yourself on the 3 follow-up possibilities. If you have enough left over, you may be able to retire earlier. But perhaps you have more need to build up more pension.





Making choices for the accrual of your pension

Setting your risk profile

Because we invest your pension money, you run an investment risk. But it is important that we invest for your pension in a manner that is aligned with your wishes and options. This is why you decide how much risk you find suitable with our **risk profiler**. Doing so means you know how much risk you can incur with your pension. And how much risk you wish to incur. We recommend that you use an investment approach that reflects your risk profile. But you can also make another choice.

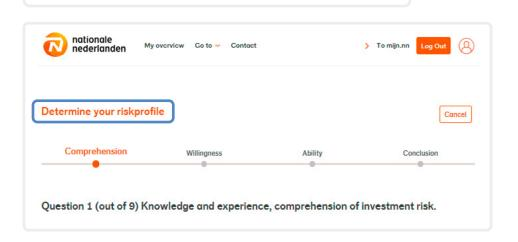
If you would like to know which risk profile suits you, complete the risk profiler. You can find this via Manage investments.



Risk profile

You have not yet determined your <u>risk profile</u>. Until you do, we will invest for you in the default way. You can find out about this under "Current investment style". It is important that you use our risk profiler to determine how much risk you are willing and able to take with your pension. Your best option is to invest in accordance with this risk profile, but you can make a different choice if you wish.

> Determine my risk profile

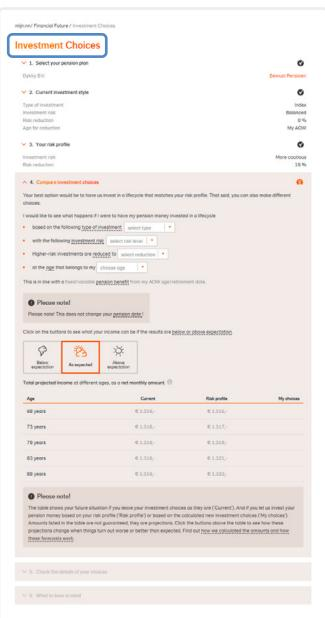


Adjusting your investment choices

You have an investment-linked pension with Nationale-Nederlanden, which means that we invest your pension money for you. Although we do the investing, you decide how we invest. If you make no choice, we will invest in the manner chosen by your employer. If you have completed the **risk profiler**, you will know your risk profile. This can be useful in determining your investment choices.

You can change your investment choices via the tile **Investment** choices & risk profile. Or via Direct to Investment choices.







Making choices for partner's pension

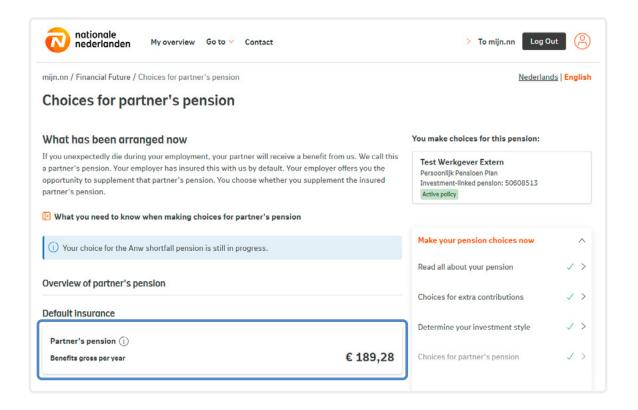
If you unexpectedly die during your employment, your partner will receive a benefit from us. We call this **partner's pension**. Your employer has insured this with us as standard. Your employer offers you the possibility to supplement that partner's pension.

It is important to know that every pension scheme can be different. This means that the employer does not always insure the same and that there are different options for insuring your partner.

Below, you are taken step by step through the choices you can make. You will find more explanation in your personal pension environment.

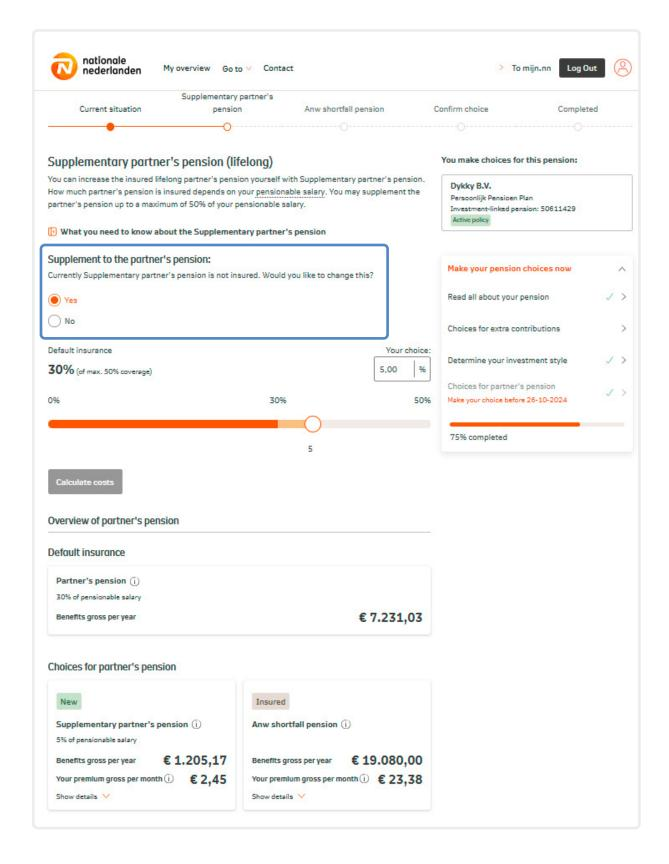
What is insured as standard

To see what is insured by default by the employer, click on **Choices for partner's pension**. Here you can also see what other choices you can make for the partner's pension. To make a choice, go to the next step.



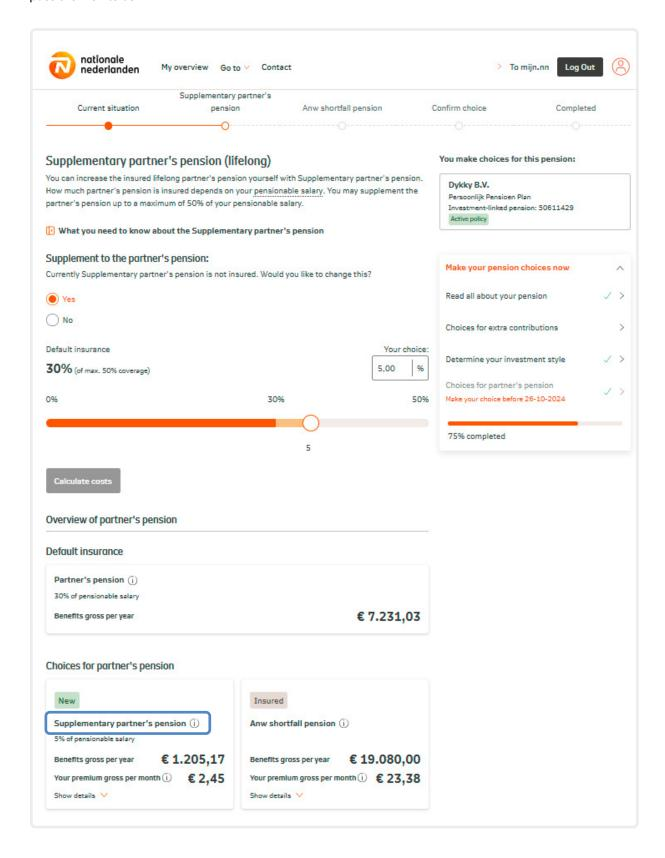
Supplement for a temporary partner's pension

In some pension schemes, it is possible to supplement the partner's pension insured by your employer. Would you like to know whether this is interesting for your situation? Or do you want to insure this? Then choose 'yes'. Is a **Supplement for a temporary partner's pension** insured and do you not want this (any more)? Then choose 'no'.



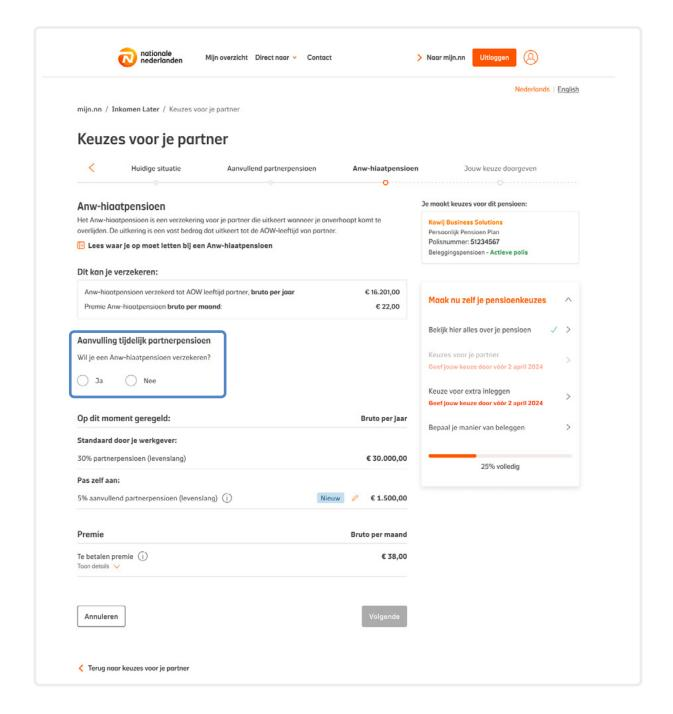
If you chose 'yes', you can decide by what **percentage** you want to increase the partner's pension. We also explain here the percentage by which you can increase the partner's pension. To see what the chosen percentage does, click the button to calculate it. Under the heading **Supplementary partner's pension**, you will find information about what this means for your gross benefits per year and how much premium you will need to pay.

In the last step, you will see a summary of your choices and you can pass them on to us.



Anw shortfall pension

In some pension schemes, it is possible to insure the **Anw shortfall pension** to be insured. Do you want this and is it not yet insured? Then choose 'yes'. Is the Anw shortfall pension insured and you do not want it? Then choose 'no'. In this step, you will also see the impact of your choice. In the last step, you will see a summary of your choices and you can pass them on to us.

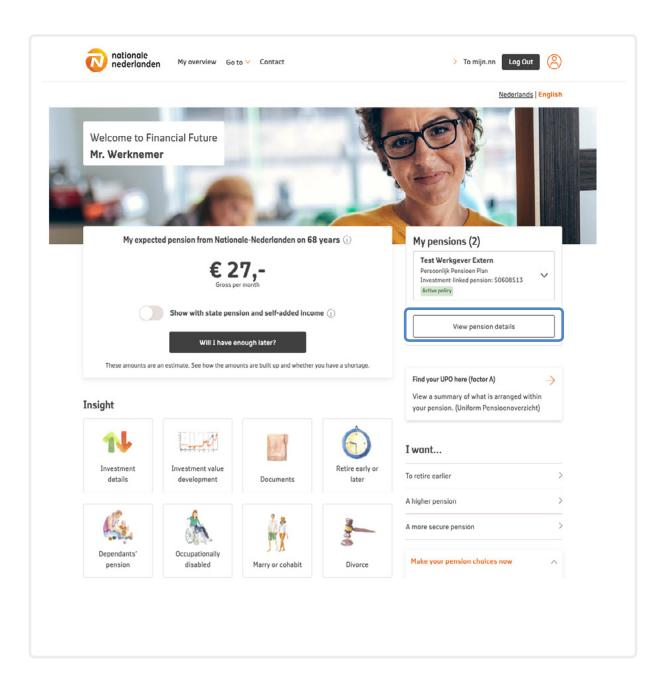


Partner relation

To insure the Supplementary Partner Pension and Anw shortfall pension, we need to know whether you have a partner. Are you married or in a registered partnership? If so, we will automatically receive this information from the Basisregister Personen (BRP).

Do you live together? Then we will not receive this automatically. You can then pass this on to us via your employer.

To see whether we know your partner, go to View Pension Details.



Health declaration

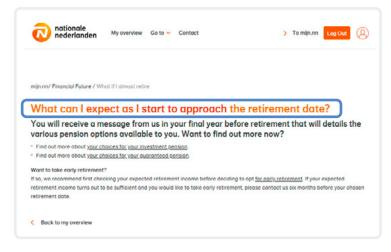
In some cases, we may ask questions about your health. If you make a choice that requires you to fill in a health declaration, we always indicate this in advance.



Applying for the (variable) benefit of Nationale-Nederlanden

Of course you can also have your pension paid out by Nationale-Nederlanden. We have a fixed benefit and a variable benefit. You can find out more via the **Near retirement** tile. A year before you retire, you will have access to the application of the Persoonlijke Pensioenuitkering.







Transferring the value of previous pensions to your current pension scheme (value transfer of pension rights)

If you change jobs, this may affect your pension. You are often not just changing jobs, but probably also pension providers (fund or insurer). You will then have the opportunity to merge your pension assets in the new pension scheme. This is referred to as value transfer of pension rights. You can go to **Value transfer** (Dutch only) via the **Direct to** menu at the top.

